



# SUBMITTAL DATA

SAP24HP230V1AH for Use with Multi GEN2 and Multi+ Ultra 24000 BTU/H Wall Mounted Unit

Job Name		Location	Date
Purchaser		Engineer	
Submmited to		For	
Unit Designation		Schedule No.	
	GREC	<b>E</b> °	
YAG1FB2F	SAP24HP230	V1AH	XE71 (Optional)

## **GENERAL FEATURES**

- High Efficiency DC Inverter Technology
- Elegant and Quiet Design
- Auto-Clean Function on Indoor Unit
- Wireless Remote with LCD Display
- Wired Controller Options
- Wi-Fi Included (Factory Installed)

- Low Ambient Cooling Based on Outdoor Unit Performance
- Low Ambient Heating Based on Outdoor Unit Performance
- Coil (Outdoor) Copper Tube/Aluminum Fin with Anti-Corrosion Coil Coating (Gold Colored Fin - 1500Hr Salt Spray Rating)
- Coil (Indoor) Copper Tube/Aluminum Fin with Anti-Corrosion Coil Coating (Blue Colored Fin - 500Hr Salt Spray Rating)

### SPECIFICATIONS, FEATURES & FUNCTION SUMMARY

SPECIFICATIONS	SAP24HP230V1AH		
System Type		Н	EAT PUMP
SYSTEM PERFORMAN	CE		
Cooling	Nominal	Btu/h	22000
	Capacity @95°F	Btu/h	
	Nominal	Btu/h	24000
Heating	Capacity @5°F	Btu/h	
Tleating	Capacity @17°F	Btu/h	
	Capacity @47°F	Btu/h	
SEER2			
EER2			
HSPF2			System Performance Based
COP @5°F			on the Connected Outdoor Uni Performance
COP @47°F			
Cooling Temperature Ra	ange	°F	
Heating Temperature Range		°F	
Refrigerant Type			R410A
INDOOR UNIT			SAP24HP230V1AH
Air flow (Min-Max)		CFM	383 - 824
Sound Pressure Level (Min - Max)		dB(A)	34 - 54
Dehumidification			
Dehumidification		pt/hr	4.23
Dehumidification External Dimensions (W	/xHxD)	pt/hr in	4.23 44-3/16 x 13 x 9-13/16
		1.1	
External Dimensions (W		in	44-3/16 x 13 x 9-13/16
External Dimensions (W Package Dimension (W		in	44-3/16 x 13 x 9-13/16 46-7/8 x 16 x 13-3/16
External Dimensions (W Package Dimension (W Net Weight		in in Ibs	44-3/16 x 13 x 9-13/16 46-7/8 x 16 x 13-3/16 35.3
External Dimensions (W Package Dimension (W Net Weight Gross Weight	x H x D) door Unit	in in Ibs	44-3/16 x 13 x 9-13/16 46-7/8 x 16 x 13-3/16 35.3
External Dimensions (W Package Dimension (W Net Weight Gross Weight REFRIGERANT PIPING Line Set Sized by the In	x H x D) door Unit	in in lbs lbs	44-3/16 x 13 x 9-13/16 46-7/8 x 16 x 13-3/16 35.3 41.9

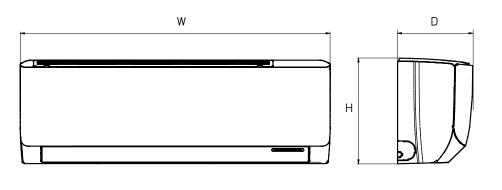
FEATURES & FUNCTIONS SUMMARY	SAP24HP230V1AH	
SYSTEM FEATURES		
Wired Controller Interface	No	
WiFi Included	Yes	
Indoor Fan Type	Crossflow	
Multi Fan Speeds	7 Speeds	
Indoor Unit Display	Yes	
Auxilary Electrical Heater	No	
Ventilation (Outdoor Air)	No	
REMOTE CONTROLLER FUNCTIONS		
Auto Mode	Yes	
Auto Fan	Yes	
Auto Swing (Horizontal Auto Swing)	Yes	
Auto Swing (Vertical Auto Swing)	Yes	
Clock on Remote Controller	Yes	
Dry Mode	Yes	
Dry Anti-Mildew (X-Fan) Mode	Yes	
Energy Saving Mode	No	
Dirty Filter Alert	No	
I Feel Function	Yes	
Lock on Remote Controller	Yes	
Quiet Mode	Yes	
Room Temperature Display	No	
Sleep Mode	Yes	
4 Sleep Mode Options	Yes	
Timer Mode	Yes	
Turbo Mode	Yes	
Display On/Off Control	Yes	
Freeze Guard Mode	No	

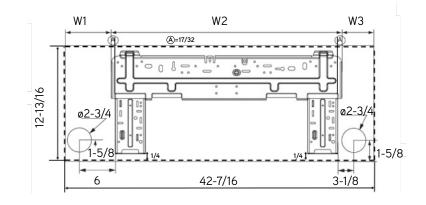
**GREECOMFORT.COM/SYSTEM-DOCUMENTATION** 

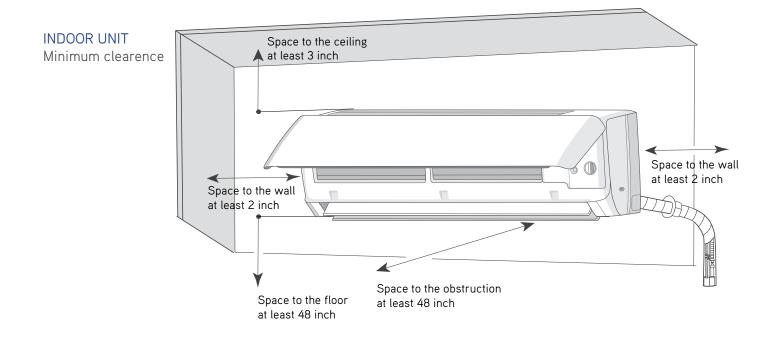
#### **DIMENSIONS & CLEARANCES**

#### **INDOOR UNIT**

SAP18HP230V1AH DIMENSIONS				
Н	13			
D	9-13/16			
W1	8-1/8			
W2	27			
W3	7-5/16			









Specifications are subject to change without notice. Manufacturer reserves the right to discontinue or modify specifications or designs without notice or without incurring obligations. All Rights reserved.