



# SUBMITTAL DATA

SAP18HP230V1AH for Use with Multi GEN2 and Multi+ Ultra 18000 BTU/H Wall Mounted Unit

Job Name		Location	Date
Purchaser		Engineer	
Submmited to		For	
Unit Designation		Schedule No.	
	GREE	12°	
YAG1FB2F	SAP18HP230V	/1AH	XE71 (Optional)

## **GENERAL FEATURES**

- High Efficiency DC Inverter Technology
- Elegant and Quiet Design
- Auto-Clean Function on Indoor Unit
- Wireless Remote with LCD Display
- Wired Controller Options
- Wi-Fi Included (Factory Installed)

- Low Ambient Cooling Based on Outdoor Unit Performance
- Low Ambient Heating Based on Outdoor Unit Performance
- Coil (Outdoor) Copper Tube/Aluminum Fin with Anti-Corrosion Coil Coating (Gold Colored Fin - 1500Hr Salt Spray Rating)
- Coil (Indoor) Copper Tube/Aluminum Fin with Anti-Corrosion Coil Coating (Blue Colored Fin - 500Hr Salt Spray Rating)

## SPECIFICATIONS, FEATURES & FUNCTION SUMMARY

SPECIFICATIONS		SAP18HP230V1AH			
System Type			HEAT PUMP		
SYSTEM PERFORMA	NCE				
Cooling	Nominal	Btu/h	18000		
	Capacity @95°F	Btu/h			
Heating	Nominal	Btu/h	18000		
	Capacity @5°F	Btu/h			
	Capacity @17°F	Btu/h			
	Capacity @47°F	Btu/h			
SEER2					
EER2					
HSPF2			System Performance Based		
COP @5°F			on the Connected Outdoor Unit		
COP @47°F			Performance		
Cooling Temperature Range		°F			
Heating Temperature Range		°F			
Refrigerant Type			R410A		
INDOOR UNIT			SAP18HP230V1AH		
Air flow (Min-Max)		CFM	353 - 736		
Sound Pressure Level (Min - Max)		dB(A)	34 - 51		
Dehumidification		pt/hr	3.80		
External Dimensions (WxHxD)		in	44-3/16 x 13 x 9-13/16		
Package Dimension (W x H x D)		in	46-7/8 x 16 x 13-3/16		
Net Weight		lbs	36.4		
Gross Weight		lbs	44.1		
REFRIGERANT PIPIN	G				
Line Set Sized by the Indoor Unit (Liquid - Gas) - Flared Connections		in	1/4 - 5/8		
ELECTRICAL					
Power Supply	208-230V /	1Ph / 60H	z (Powered by the Outdoor Unit)		

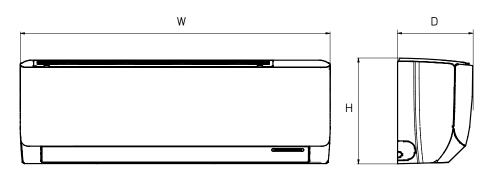
FEATURES & FUNCTIONS SUMMARY	SAP18HP230V1AH
SYSTEM FEATURES	
Wired Controller Interface	No
WiFi Included	Yes
Indoor Fan Type	Crossflow
Multi Fan Speeds	7 Speeds
Indoor Unit Display	Yes
Auxilary Electrical Heater	No
Ventilation (Outdoor Air)	No
REMOTE CONTROLLER FUNCTIONS	INU
Auto Mode	Yes
Auto Mode Auto Fan	Yes
	Yes
Auto Swing (Horizontal Auto Swing)	Yes
Auto Swing (Vertical Auto Swing)	
Clock on Remote Controller	Yes
Dry Mode	Yes
Dry Anti-Mildew (X-Fan) Mode	Yes
Energy Saving Mode	No
Dirty Filter Alert	No
I Feel Function	Yes
Lock on Remote Controller	Yes
Quiet Mode	Yes
Room Temperature Display	No
Sleep Mode	Yes
4 Sleep Mode Options	Yes
Timer Mode	Yes
Turbo Mode	Yes
Display On/Off Control	Yes
Freeze Guard Mode	No

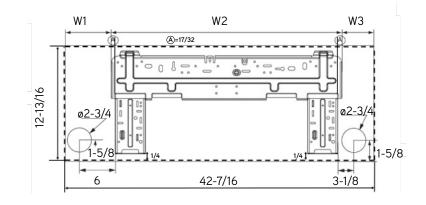
208-230V / 1Ph / 60Hz (Powered by the Outdoor Unit)

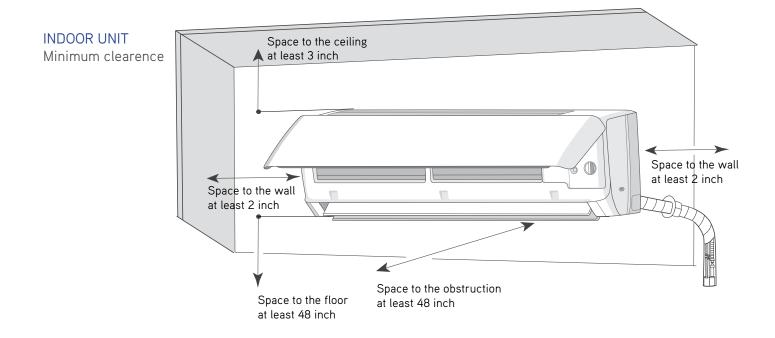
#### **DIMENSIONS & CLEARANCES**

### INDOOR UNIT

SAP18HP230V1AH					
DIMENSIONS					
W	44-3/16				
Н	13				
D	9-13/16				
W1	8-1/8				
W2	27				
W3	7-5/16				









Specifications are subject to change without notice. Manufacturer reserves the right to discontinue or modify specifications or designs without notice or without incurring obligations. All Rights reserved.