



SUBMITTAL DATA

SAP12HP230V1AH for Use with Multi GEN2 and Multi+ Ultra 12000 BTU/H Wall Mounted Unit

Job Name		Location	Date
Purchaser		Engineer	
Submmited to		For	
Unit Designation		Schedule No.	
Game B C D D D D D D D D D D D D	• GREE		Contribute Total Total
YAG1FB2F	SAP12HP230V1AH		XE71 (Optional)

GENERAL FEATURES

- High Efficiency DC Inverter Technology
- Elegant and Quiet Design
- Auto-Clean Function on Indoor Unit
- Wireless Remote with LCD Display
- Wired Controller Options
- Wi-Fi Included (Factory Installed)

- Low Ambient Cooling Based on Outdoor Unit Performance
- Low Ambient Heating Based on Outdoor Unit Performance
- Coil (Outdoor) Copper Tube/Aluminum Fin with Anti-Corrosion Coil Coating (Gold Colored Fin - 1500Hr Salt Spray Rating)
- Coil (Indoor) Copper Tube/Aluminum Fin with Anti-Corrosion Coil Coating (Blue Colored Fin - 500Hr Salt Spray Rating)

SPECIFICATIONS, FEATURES & FUNCTION SUMMARY

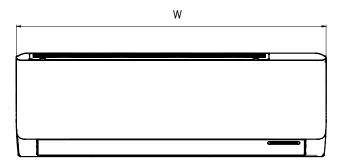
SPECIFICATIONS		SAP1	2HP230V1AH	FEATURES & FUNCTIONS SUMMARY	SAP12HP230V1AH
System Type	HEAT PUMP				
SYSTEM PERFORMAN	NCE			SYSTEM FEATURES	
Cooling	Nominal	Btu/h	12000	Wired Controller Interface	No
	Capacity @95°F	Btu/h		WiFi Included	Yes
Heating	Nominal	Btu/h	12200	Indoor Fan Type	Crossflow
	Capacity @5°F	Btu/h		Multi Fan Speeds	7 Speeds
	Capacity @17°F	Btu/h		Indoor Unit Display	Yes
	Capacity @47°F	Btu/h		Auxilary Electrical Heater	No
SEER2				Ventilation (Outdoor Air)	No
EER2				REMOTE CONTROLLER FUNCTIONS	
HSPF2	SPF2		System Performance Based on the Connected Outdoor Unit Performance	Auto Mode	Yes
COP @5°F COP @47°F				Auto Fan	Yes
				Auto Swing (Horizontal Auto Swing)	Yes
Cooling Temperature Range		°F		Auto Swing (Vertical Auto Swing)	Yes
Heating Temperature Range		°F		Clock on Remote Controller	Yes
Refrigerant Type			R410A	Dry Mode	Yes
INDOOR UNIT			SAP12HP230V1AH	Dry Anti-Mildew (X-Fan) Mode	Yes
Air flow (Min-Max)		CFM	235 - 500	Energy Saving Mode	No
Sound Pressure Level (Min - Max)		dB(A)	22 - 49	Dirty Filter Alert	No
Dehumidification		pt/hr	2.96	I Feel Function	Yes
External Dimensions (WxHxD) i		in	39-7/8 x 12-1/8 x 8-3/4	Lock on Remote Controller	Yes
Package Dimension (W x H x D)		in	42-7/16 x 14-13/16 x 11-13/16	Quiet Mode	Yes
Net Weight lbs		lbs	29.8	Room Temperature Display	No
Gross Weight		lbs	36.4	Sleep Mode	Yes
REFRIGERANT PIPING	G			4 Sleep Mode Options	Yes
ine Set Sized by the I		in 1/4 - 1/2	Timer Mode	Yes	
Liquid - Gas) - Flared	l Connections		9 - 9 -	Turbo Mode	Yes
ELECTRICAL				Display On/Off Control	Yes
Power Supply 208-230		V / 1Ph / 60Hz (Powered by the Outdoor Unit)		Freeze Guard Mode	No

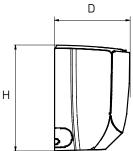
DIMENSIONS & CLEARANCES

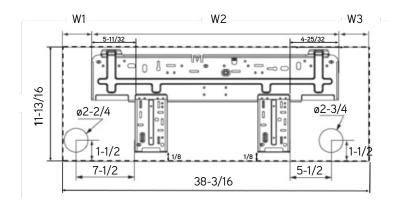
INDOOR UNIT

Unit: inch

SAP12HP230V1AH					
DIMENSIONS					
W	39-7/8				
Н	12-1/8				
D	8-3/4				
W1	4				
W2	27				
W3	7-3/16				







INDOOR UNIT Minimum clearence

