



# SUBMITTAL DATA

SAP09HP230V1AH for Use with Multi GEN2 and Multi+ Ultra 9000 BTU/H Wall Mounted Unit

Job Name		Location	Date
Purchaser		Engineer	
Submmited to		For	
Unit Designation		Schedule No.	
General Control of the Control of th	• GREE	120	CONT. SAME OUT.
YAG1FB2F	SAP09HP230V1AH		XE71 (Optional)

#### **GENERAL FEATURES**

- High Efficiency DC Inverter Technology
- Elegant and Quiet Design
- Auto-Clean Function on Indoor Unit
- Wireless Remote with LCD Display
- Wired Controller Options
- Wi-Fi Included (Factory Installed)

- Low Ambient Cooling Based on Outdoor Unit Performance
- Low Ambient Heating Based on Outdoor Unit Performance
- Coil (Outdoor) Copper Tube/Aluminum Fin with Anti-Corrosion Coil Coating (Gold Colored Fin - 1500Hr Salt Spray Rating)
- Coil (Indoor) Copper Tube/Aluminum Fin with Anti-Corrosion Coil Coating (Blue Colored Fin - 500Hr Salt Spray Rating)

# SPECIFICATIONS, FEATURES & FUNCTION SUMMARY

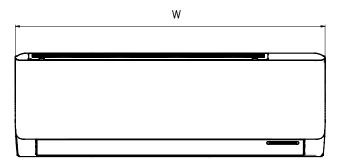
SPECIFICATIONS		SAP0	9HP230V1AH	FEATURES & FUNCTIONS SUMMARY	SAP09HP230V1AH
System Type	HEAT PUMP				
SYSTEM PERFORMA	NCE			SYSTEM FEATURES	
Cooling	Nominal	Btu/h	9000	Wired Controller Interface	No
	Capacity @95°F	Btu/h		WiFi Included	Yes
Heating	Nominal	Btu/h	9000	Indoor Fan Type	Crossflow
	Capacity @5°F	Btu/h		Multi Fan Speeds	7 Speeds
	Capacity @17°F	Btu/h		Indoor Unit Display	Yes
	Capacity @47°F	Btu/h		Auxilary Electrical Heater	No
SEER2				Ventilation (Outdoor Air)	No
EER2				REMOTE CONTROLLER FUNCTIONS	
HSPF2			System Performance Based	Auto Mode	Yes
COP @5°F			on the Connected Outdoor Unit Performance	Auto Fan	Yes
COP @47°F				Auto Swing (Horizontal Auto Swing)	Yes
Cooling Temperature Range		°F		Auto Swing (Vertical Auto Swing)	Yes
Heating Temperature Range		°F		Clock on Remote Controller	Yes
Refrigerant Type			R410A	Dry Mode	Yes
NDOOR UNIT			SAP09HP230V1AH	Dry Anti-Mildew (X-Fan) Mode	Yes
Air flow (Min-Max)		CFM	206 - 424	Energy Saving Mode	No
Sound Pressure Leve	el (Min - Max)	dB(A)	19 - 46	Dirty Filter Alert	No
Dehumidification pt		pt/hr	1.69	I Feel Function	Yes
External Dimensions (WxHxD) in		in	39-7/8 x 12-1/8 x 8-3/4	Lock on Remote Controller	Yes
Package Dimension (W x H x D)		in	42-7/16 x 14-13/16 x 11-13/16	Quiet Mode	Yes
Net Weight lbs		lbs	29.8	Room Temperature Display	No
Gross Weight		lbs	36.4	Sleep Mode	Yes
REFRIGERANT PIPIN	IG			4 Sleep Mode Options	Yes
Line Set Sized by the Indoor Unit		in	n 1/4 - 1/2	Timer Mode	Yes
(Liquid - Gas) - Flared Connections				Turbo Mode	Yes
ELECTRICAL				Display On/Off Control	Yes
Power Supply	208-230V /	/ 1Ph / 60Hz (Powered by the Outdoor Unit)		Freeze Guard Mode	No

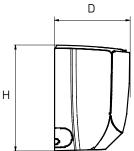
#### **DIMENSIONS & CLEARANCES**

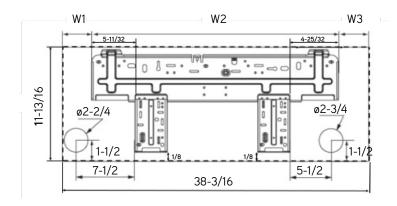
### **INDOOR UNIT**

Unit: inch

SAP09HP230V1AH					
DIMENSIONS					
W	39-7/8				
Н	12-1/8				
D	8-3/4				
W1	4				
W2	27				
W3	7-3/16				







## INDOOR UNIT Minimum clearence

