

Technical Product Guide

MULTI CEILING CASSETTES

Models: CAS12HP230V1AC CAS18HP230V1AC CAS24HP230V1AC





Table of Contents

Product Overview2-3
Features and Benefits 4-6
Product Nomenclature 6
Product Performance Data
Dimensional Specifications
Clearance Specifications11
Installation of Mounting Hangers
Condensate Drain Designs13
Limited Warranty Statement

SUPERIOR DESIGNS PROVIDE EASY SOLUTIONS TO COMPLEX PROBLEMS

GREE Ductless Multi Zone systems provide quiet comfort and energy efficient heating and cooling in up to five different rooms – *without ductwork*. For most residential and light commercial applications, this is the ideal solution to balance comfort, efficiency and ease of installation. This Inverter-driven system offers Seasonal Energy Efficiency Ratings (SEER) up to 16. With individual room control and variable speed compressor operation, comfort is boosted throughout your home or office, while utility bills are held in check.



Gree's exclusive G-10 Inverter technology powers the twin rotary compressor inside the Multi Zone outdoor compressor section. The G-10 Inverter constantly adjusts the compressor speed to maintain a comfortable room temperature. This saves energy, reduces outdoor noise and maintains a steady room temperature by eliminating the harsh starts and stops of conventional systems.

When laying out a new project, you'll appreciate the flexibility of Gree's Multi Zone Systems. A single outdoor unit can simultaneously power up to five indoor units while eliminating expensive ductwork. Without those ducts, your installation is simpler, faster and more cost-effective. And the flexibility doesn't stop there, as you can also mix and match your choice of Wall Mount, Ceiling Cassette, Concealed Duct, Universal Floor/Ceiling and Mini Floor Console indoor units to create a unique heating and cooling system to perfectly fit any project.

No pipe sweating

No sweating is needed for the pipe connection between the indoor and outdoor units. All piping connections are flared to simplify and ease the piping installation.

Outdoor Unit

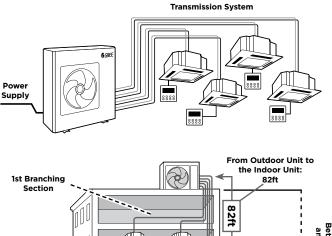
Simple Wiring

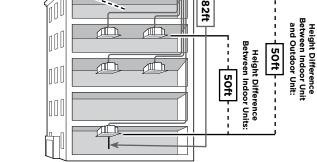
No special or hard-to-find communication wire is needed between the indoor and outdoor units. The system uses common 14-4 AWG stranded copper THHN 600V wire. The system's communication is ready as soon as the electrical wiring between the indoor and outdoor units is complete.

High Lift Design

Gree's High Lift design allows for extended piping length, up to 262 feet total, as well as 50 feet of vertical lift from the condensing units. This allows for greater flexibility in the layout of the system.

Allows up to 262 feet of pipe length





Energy Saving

Multi Zone systems allow each room to be individually controlled. Only those rooms requiring air conditioning (or heating) are cooled (or heated), and all of it is accomplished without ductwork. In addition, Gree's G-10 inverter technology reduces energy waste, maximizes efficiency and achieves up to 16 SEER.

Self-Diagnostics System

Each indoor and outdoor unit continuously runs a series of multi-point diagnostic tests on the system, to automatically scan for unacceptable operating conditions or malfunctions. If such conditions occur, the system takes corrective action or stops. The fault code will be shown on the indoor, outdoor and wired controller displays. Problems and system status are displayed with comprehensive diagnostic codes to simplify system troubleshooting and shorten repair times.

Diagnostic Code	Malfunction
E1	Compressor High Pressure Protection
E2	Indoor Coil Anti-Freeze Protection
E3	Low Pressure Protection
E4	High Discharge Temperature Protection
E5	Compressor High Temperature Protection
E6	Indoor/Outdoor Communication Failure
E7	Heating & Cooling Modes Conflict
E9	Condensate Water Too High
F4	Outdoor Coil Sensor Failure

Flexible Design

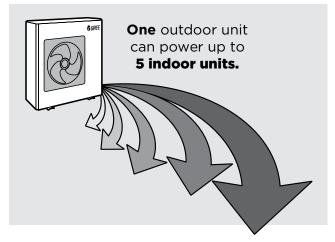
Gree's Multi Zone systems have many advantages for both the property owner and the installer. Up to five indoor units, powered by a single outdoor unit, results in flexible zoning solutions for almost any application. Various styles of indoor units may be mixed and matched in any combination to create a unique, multiple zone heating and cooling system. Choose from Wall Mount, Ceiling Cassette, Slim Duct, Universal Floor/Ceiling and Mini Floor Console indoor units. All are lightweight and compact enough to be installed on the wall or in any ceiling space.


Intelligent Control

Gree's Multi Zone components use state-of-the art intelligent controls to generate the ultimate in room comfort. G-10 Inverter technology delivers the exact level of required capacity (from 10% to 100%) to maintain room temperature and humidity in the comfort range. The optimized PID controls maintain the room temperature within less than $\pm 1.0^{\circ}$ F of the room setpoint temperature. The result is a virtually constant room temperature with a conventional fixed speed ON/OFF system.

Ductless Saves Money

Realize energy savings by eliminating heat loss from inefficient and leaky ductwork. The average ducted air distribution system could reduce overall system efficiency by up to 30 percent. Eliminating ductwork allows you to downsize equipment while upsizing performance.







+Multi Ceiling Cassettes



Gree's +Multi Ceiling Cassette will inconspicuously provide quiet performance through innovative design. The +Multi Ceiling Cassette is extremely suitable for any room, and can be easy installed in suspended ceilings with only a discreet decorative discharge grille visible. Gree's fan technology quietly and evenly distributes conditioned air throughout the room, and an internal condensate lift pump reliably disposes condensate water to a safe location. The +Multi Ceiling Cassette is ideal for light commercial applications which require comfort control in large, open spaces. Each +Multi Ceiling Cassette can be operated by an infrared remote control or wired tether controller, allowing maximum flexibility for any application.

FEATURES AND BENEFITS

Whisper Quiet

Gree systems are both energy efficient and quiet. Wall mounted units operate with sound levels starting as low as 35 dB(A).

Subtle Appearance

This flexible ceiling mount unit conveniently disappears above the surface of any room's hard or drop ceiling.

Convenient Size (12K and 18K only)

The Gree ceiling cassettes can be easily mounted in a hard ceiling (with an access panel for servicing or in 2x2 drop ceiling. They provide great air distribution, quiet operating and a less obtrusive style.

Multi-Speed Fan

The indoor fan can run at up to three different speeds (Low, Medium, or High) for either COOLING or HEATING mode for maximum comfort and quiet operation.

4-Way Discharge Air

The Gree ceiling cassette is designed to bring return air in through the center and quietly discharge the air out along each of the four exterior sides.

Decorative Discharge Air Grille (sold separately)

The cassette Decorative Grille is made of strong resilient polymer. It's designed to fit attractively in any interior décor. The Decorative Grille is sold separately and is required to complete installation of the systems.

Built-In Condensate Lift Pump

The unit features a built-in drain pump that lifts condensation up to 11 inches above the drain pan to a gravity condensate drain system. In most cases, the internal condensate lift mechanism will avoid the need for an external condensate pump.

Condensate Sentry

The unit's fail-safe mechanism recognizes when there is a high level in the condensate pan and shuts off the system to prevent overflow problems.

Intelligent Pre-Heating

The Multi Zone system guards against the annoying COLD BLOW in heating mode. The system constantly monitors the discharge air temperature. It will delay the indoor fan until the indoor coil has warmed up to prevent blowing uncomfortable cool air into the room.

Controller

The unit comes with a factory supplied wired Tether Controller or Wireless Remote Controller. Note: the controllers are mutually exclusive. They cannot be used at the same time.

IR Wireless Remote Controller

The Gree multi-functional infrared hand held wireless controller is sleek, ergonomically designed, easy to use and has a large backlit LCD display.

Tether Controller (Optional)

The Gree wired tether controller mounts to the wall up to 25 feet from the unit. It provides complete control over operation mode, desired temperature, fan speed, airflow direction and more.

Mode Button

The units can be set to five different operating modes: HEAT, COOL, DRY, FAN ONLY and AUTO. Note: AUTO MODE has fixed setpoints of 68° F heating and 78° F cooling, which are not changeable. The system will automatically select heating or cooling to maintain room temperature within this band.

Timer Mode

The unit can be programmed to turn ON or OFF after a specific amount time. The time period is adjustable between one half and 24 hours.

I Feel Mode

The unit will sense room temperature at the remote controller instead of at the indoor unit. It then adjusts airflow and temperature accordingly for the ultimate in personal comfort control and energy savings.

Swing Louver

The unit has adjustable swing louvers which can be controlled from the wired tether or wireless controllers. Vertical swing louver allows five different air discharge directions including Continuous Sweep. Maximize comfort by adjusting the direction of airflow in the room by moving the louvers up or down.

Privacy Lock Mode

Both wired tether and wireless controllers have a Privacy Lock to avert unauthorized access and stop tampering with system settings.

Sleep Mode

The unit will automatically adjust room temperature during sleep time. This slight change in temperature will not affect your comfort level due to the natural effects that sleeping has on the body, but it will save on energy consumption and will lower electric bills.

Fahrenheit °F / Celsius °C

The wired tether and wireless controllers can be set to display in either °F or °C.

FEATURES AND BENEFITS

Power Failure Mode

Power interruptions are no problem. User selections and system parameters are stored in non-volatile memory. These parameters are retained during a power failure. When power is returned, the system will automatically return to the last operating mode.

Polymeric Air Filter

One piece removable polymeric air filter easily slides in and out from the ceiling cassette. The filter is washable and permanent.

Self-Diagnosis

With an on-board computer using real-time diagnostics, the Gree Multi Zone system helps to prolong its own life. The automatic diagnosis feature continuously scans for unacceptable operating conditions or malfunctions. If such conditions occur, the system takes corrective action or stops. Fault codes are shown on the unit display to facilitate easy troubleshooting and repair.

Fresh Air Intake (24K model only)

The 24K size ceiling cassette has a ventilation air knockout that allows a 4 inch flex duct connection and a field supplied duct booster fan. The maximum fresh air allowed is 10% of unit high speed fan airflow rating.

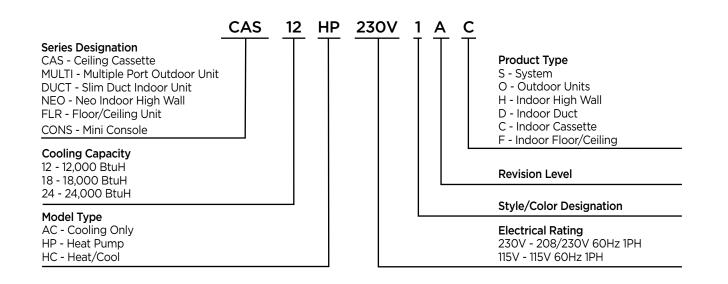
Agency Listings

All systems are listed with AHRI (Air conditioning, Heating, and Refrigeration Institute) and are ETL certified per UL Standards.

7/5 Year Limited Warranty

Enjoy one of the most comprehensive warranties in the industry. Seven (7) years on compressor and Five (5) years on all parts.

NOMENCLATURE



PERFORMANCE SPECIFICATIONS AND DATA

Ceiling Cassette

MODEL NUMBER	COOLING CAPACITY (BtuH)	HEATING CAPACITY (BtuH)	DEHUMIDIFICATION (Pts./hr.)
CAS12HP230V1AC	11,946	13,652	3.0
CAS18HP230V1AC	15,359	17,065	3.8
CAS24HP230V1AC	22,867	27,304	4.4

Ceiling Cassette

MODEL NUMBER	AIR FILTER TYPE	AIR FLOW	FAN TYPE
CAS12HP230V1AC	Polymeric Mesh	4-way	Axial
CAS18HP230V1AC	Polymeric Mesh	4-way	Axial
CAS24HP230V1AC	Polymeric Mesh	4-way	Axial

Ceiling Cassette

MODEL NUMBER	COOLING (CFM) LOW FAN MEDIUM FAN HIGH FAN		
CAS12HP230V1AC	251	292	353
CAS18HP230V1AC	251	292	353
CAS24HP230V1AC	465	509	694

Ceiling Cassette

MODEL NUMBER	LOW FAN	HEATING (CFM) MEDIUM FAN	HIGH FAN
	LOW TAN	MEDIONTAN	montan
CAS12HP230V1AC	251	292	353
CAS18HP230V1AC	251	292	353
CAS24HP230V1AC	465	509	694

SOUND DATA

Ceiling Cassette

	LOW	FAN	MEDIU	M FAN	HIGH	FAN
MODEL NUMBER	SOUND POWER	SOUND PRESSURE	SOUND POWER	SOUND PRESSURE	SOUND POWER	SOUND PRESSURE
CAS12HP230V1AC	52 dBA	42 dBA	54 dBA	44 dBA	56 dBA	46 dBA
CAS18HP230V1AC	52 dBA	42 dBA	54 dBA	44 dBA	56 dBA	46 dBA
CAS24HP230V1AC	55 dBA	35 dBA	47 dBA	37 dBA	49 dBA	39 dBA

Note: 1. Sound pressure ratings are estimated sound pressure measurements, 3 feet from unit. 2. Sound power ratings are per AHRI 270 and AHRI 350

ELECTRICAL DATA

Ceiling Cassette

MODEL NUMBER	RATED POWER SUPPLY (volt-phase-hz)	VOLTAGE RANGE (volts)		OR FAN POWER (watts)
CAS12HP230V1AC	208/230v-1ph-60hz	187-253	0.2	11.0
CAS18HP230V1AC	208/230v-1ph-60hz	187-253	0.2	11.0
CAS24HP230V1AC	208/230v-1ph-60hz	187-253	0.4	50.0

Legend: RLA - Rated Load Amps

PRODUCT WEIGHT

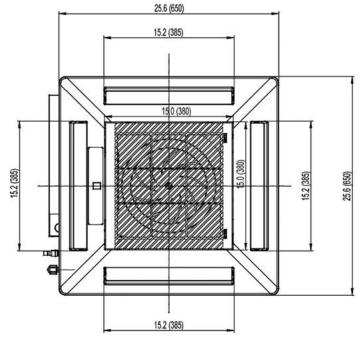
Ceiling Cassette

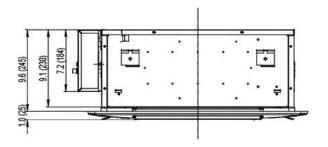
	PRODUCT WEIGHT		
MODEL NUMBER	NET OPERATING	GROSS SHIPPING	
CAS12HP230V1AC	40 lbs.	51 lbs.	
CAS18HP230V1AC	40 lbs.	51 lbs.	
CAS24HP230V1AC	62 lbs.	77 lbs.	

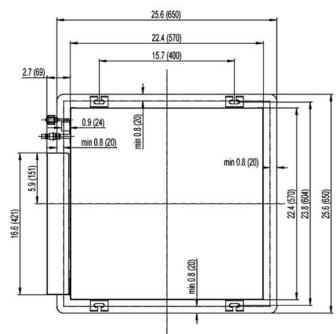
Decorative Grill

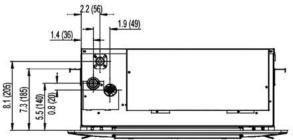
	PRODUCT WEIGHT		
MODEL NUMBER	NET OPERATING	GROSS SHIPPING	
CAS12HP230V1AC	6 lbs.	8 lbs.	
CAS18HP230V1AC	6 lbs.	8 lbs.	
CAS24HP230V1AC	6.5 lbs.	10 lbs.	







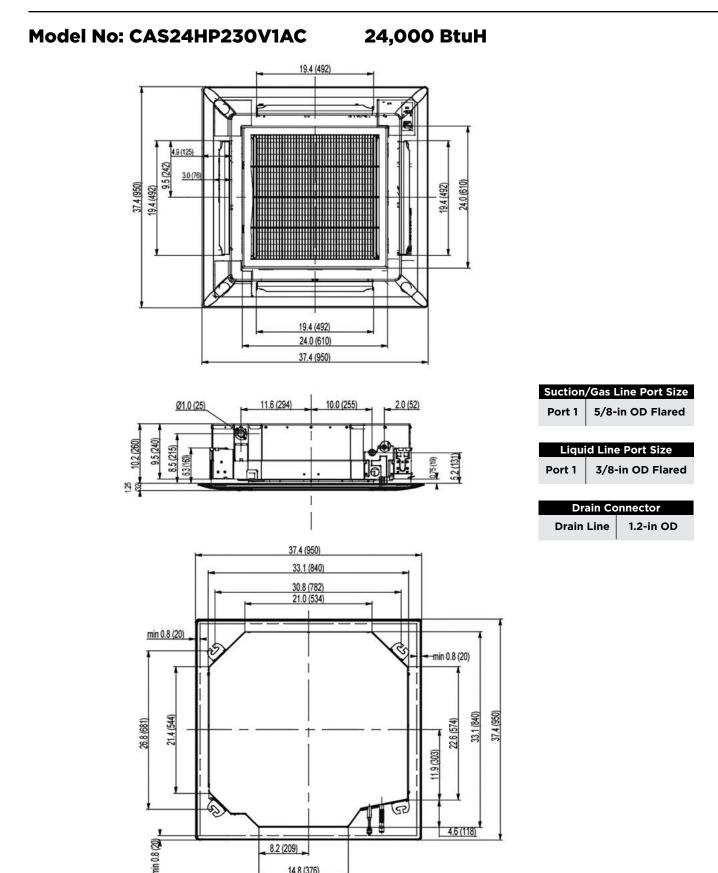




Suction/Gas Line Port Size				
12,000 BtuH	3/8-in OD Flared			
18,000 BtuH	1/2-in OD Flared			
	•			
Liquid Li	ine Port Size			
12,000 BtuH	1/4-in OD Flared			
18,000 BtuH	1/4-in OD Flared			
Drain Line	e Connection			
12,000 BtuH	1.2-in OD Flared			
18,000 BtuH	1.2-in OD Flared			

+Multi Ceiling Cassettes

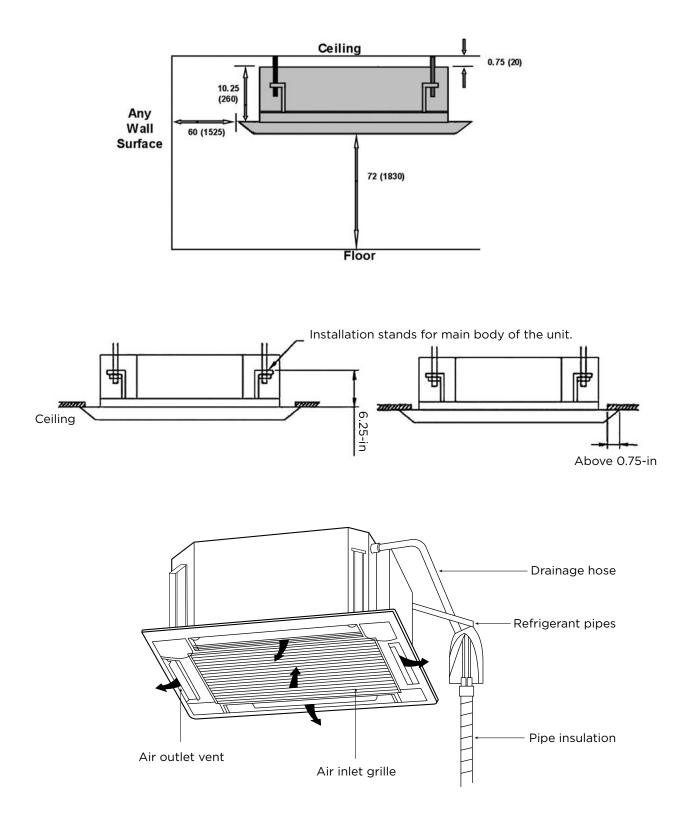
DIMENSIONAL SPECIFICATIONS



8.2 (209) 14.8 (376)

MINIMUM INDOOR CLEARANCE SPECIFICATIONS

The unit installation must meet or exceed the following minimum clearances for proper operation.

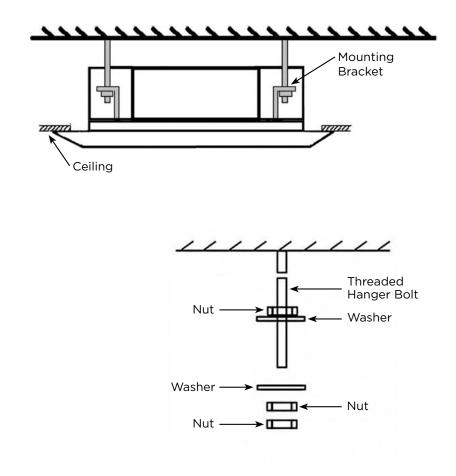


+Multi Ceiling Cassettes

INSTALLATION OF MOUNTING HANGERS

Depending on the type of ceiling, threaded hanger bolts (field supplied) are recommended for securing Ceiling Cassette to the ceiling or support studs.

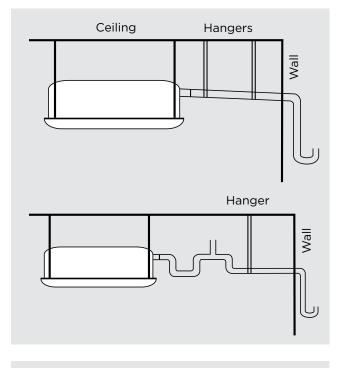
Proper mounting hardware is critical which includes upper nuts, lower flat washers (with insulation), top flat washers (without insulation), top nuts and locking nuts (double) on the threaded hanger bolts as show in diagram below.



It's recommended to build the condensate drain system with hard polyvinyl chloride (PVC) pipe and matching connectors. Use pipe with either the same diameter or larger than the unit drainage port.

Gravity Drainage Systems with P-trap & Vent

Pitch the condensate drain pipes at a gradual 2.5% pitch (Example: 1/4-in. drop over a 10-in. length) without obstructions. Use pipe hanger/brackets to support the condensate drain pipe from drooping. Insulate all pipes to prevent sweating and water damage.



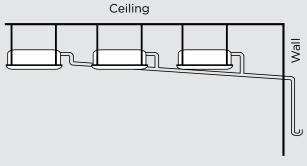
Multiple Units with Common Drain

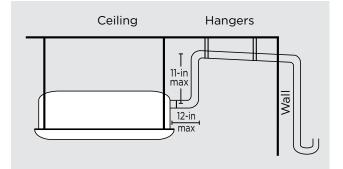
The following is the recommended condensate drainage system for multiple units that share a common drain line. Connecting multiple units to one trap allows air to be pulled through one or more of the units, bypassing the trap. An alternate method is having individual drains and traps for each unit.



If a gradual pitch from the drainage port is not obtainable, the Ceiling Cassette contains an internal condensate pump with limited head or lift. The condensate drain pipe may have a vertical height of 11-in. (280 mm) maximum above the unit drainage port within the first 12-in. (300 mm) as long as the remaining condensate drain pipe gradually descends from that point and aligns with drainage port.

Use an auxiliary condensate pump with float valve for vertical height greater than 11-in. (280 mm) above the unit drainage port. A float valve is recommended to shut off the system if the auxiliary pump fails.





Limited Warranty Statement



DUCTLESS HEAT PUMP MULTI-SPLIT SYSTEMS

Effective on new GREE Ductless purchases on or after March 1, 2013

CAS12HP230V1AC CAS18HP230V1AC CAS24HP230V1AC

GREE distributor (hereinafter "Company") warrants this product against failure due to defect in materials or workmanship under normal use and maintenance as follows. All warranty periods begin on the date of original installation. If the date cannot be verified, the warranty period begins one hundred twenty (120) days from date of manufacture. If a part fails due to defect during the applicable warranty period Company will provide a new or remanufactured part, at Company's option, to replace the failed defective part at no charge for the part. This limited warranty is subject to all provisions, conditions, limitations and exclusions listed below.

- A warranty period of Seven (7) years on compressor to the original registered end user.
- A warranty period of Five (5) years on all parts to the original registered end user.
- A warranty period of One (1) year on the remote control provided with the original unit.
- Limited warranty applies only to systems that are properly installed by a state certified or licensed HVAC contractor, under applicable local and state law in accordance with all applicable building codes and permits; GREE installation and operation instructions and good trade practices.
- Warranty applies only to products remaining in their original installation location.
- Defective parts must be returned to the distributor through a registered servicing dealer for credit.

All implied warranties and/or conditions (including implied warranties or conditions of merchantability and fitness for a particular use or purpose) are limited to the duration of this limited warranty, some states or provinces do not allow limitations on how long an implied warranty or condition lasts, so the above may not apply to you. The express warranties made in this warranty are exclusive and may not be altered, enlarged, or changed by any distributor, dealer, or other person, whatsoever.

THIS WARRANTY DOES NOT COVER:

- 1. Labor or other costs incurred for diagnosing, repairing, removing, installing, shipping, servicing or handling of either defective parts, or replacement parts, or new units.
- 2. Product cleaning required prior to warranty service and repair.
- 3. Normal maintenance as outlined in the installation and servicing instructions or Owner's Manual, including filter cleaning and/or replacement and lubrication.
- 4. Failure, damage or repairs due to faulty installation, misapplication, abuse, improper servicing, unauthorized alteration or improper operation.
- 5. Failure to start due to voltage conditions, blown fuses, open circuit breakers, or damages due to the inadequacy or interruption of electrical service.
- 6. Failure or damage due to floods, winds, fires, lightning, accidents, corrosive environments (rust, etc.) or other conditions beyond the control of the Company.
- 7. Failure or damage of coils or piping due to corrosion on installations within one (1) mile of sea coast or corrosive body.
- 8. Parts not supplied or designated by Company, or damages resulting from their use.
- 9. Products installed outside continental USA and Canada.
- 10. Electricity or fuel costs, or increases in electricity or fuel costs for any reason whatsoever, including additional or unusual use of supplemental electric heat.
- 11. Any cost to replace, refill or dispose of refrigerant, including the cost of refrigerant.
- 12. Shipping damage or damage as a result of transporting the unit.
- 13. Accessories such as condensate pumps, line sets and so forth are not covered.
- 14. Any special, indirect or consequential property or commercial damage of any nature whatsoever. Some states or provinces do not allow the exclusion of incidental or consequential damages, so the above limitation may not apply to you.

FOR WARRANTY SERVICE OR REPAIR:

Contact your installing contractor. You may find the installer's name on the equipment or in your Owner's packet.

This warranty gives you specific legal rights, and you may also have other rights which vary from state to state or province to province.

WSO021513-DLSWARR-MULTI - Rev. 10-15-14





Specifications in this booklet are subject to change without notice. Manufacturer reserves the right to discontinue or modify specifications or designs without notice or without incurring obligations. All rights reserved.

Cat# +MULTI-CA-1TPG Version: Original © 2014 Gree Electric Appliance, Inc.