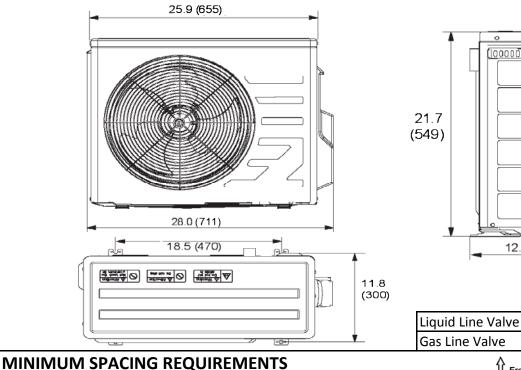
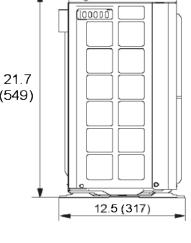




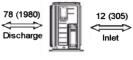
Change for	Lite				
Submittal Data	a: GWC12	KF-D3DNB1C	12,000 BTU/H Wall I	Mounted Air Condi	tioning System
Job Name			Location	Date	
Purchaser			Engineer		
Submitted To			For Reference	Approval Cons	truction
Unit Designation			Schedule No.		
GENERAL FEATURES					
-Compact and Quiet Design					
-High Efficiency - 16 SEER					-
-DC Inverter Technology					, m
-Wireless Remote with LCD Display					
-Low Ambient Cooling				GREE	123
-Comfortable Sleep Mode				GREE	Gentle Addition
-Intelligent Defrost					Non-con-con-con- con-con-con-con- con-con-con-con-con-con-con-con-con- con-con-con-con-con-con-con-con-con-con-
-Intelligent Defrost -5 year Limited Parts Warranty				E.	
-5 year Emilited Farts W	arranty				
	System Ratin	gs	Indoor Unit Data		
Cooling			Fan Motor Output P	ower	15 W
Rated Capacity		12,000 BTU/H	FLA		0.2 A
Capacity Range		3,300-12,500 BTU/H			
Power Input (Max)		1,340 W	Airflow		
SEER		16	Cooling Wet (Lo/Hi)		153/341 CFM
EER		9.8	Heating Dry (Lo/Hi)		
Heating at 47° F		Sound Pressure Level			
Rated Capacity			Cooling (Lo/Hi)		28/44 db(A)
Capacity Range	• •		Heating (Lo/Hi)		
Power Input (Max)			Dimensions & Weights		
HSPF			Unit Dimensions (LxHx	וח	30.3 x 11.1 x 7.9-ir
COP			Weight (Net/Shipping)	2)	20/27 LBS
Heating at 17° F		vvoigitt (ivet etripping)	Outdoor Unit Data	ZOIZI EBO	
Rated Capacity		Compressor	_	C Inverter Driven Rotary	
Capacity (Max)			Refrigerant Type		R410A
Power Input (Max)			Fan Motor Output Power		21 W
COP			FLA 0.3 A		
001			Sound Pressure		
Operating Range			Cooling		52 db(A)
Cooling	(Max)	109°F (43 C)	Heating		32 ub(A)
Cooming	(Min)	5°F (-15 C)	Dimensions & Weights		
Heating	(Max)	3 F (-13 G)	Unit Dimensions (LxHx	וח	28.0 x 21.7 x 12.5-ir
ricauriy	(Min)		· ·	راح	68/77 LBS
` '		Weight (Net/Shipping) 68/77 LBS Refrigerant Piping Data			
Power Supply Normal Operational Voltage 209/220 V 1 Phase 60 Hz		Gas Pipe Size (OD)		3/8-in	
Normal Operational Voltage 208/230 V, 1 Phase, 60 Hz Voltage Range 187 - 253 V		Liquid Pipe Size (OD)		3/0-ii 1/4-ir	
			Connection Method		Flared
-				Fiared 50-f	
Interconnecting Cable Wire Size 14-4 AWG		MAX Refrigerant Pipe Length			
MCA 10.0 A MOCP/Breaker Size 15 A		MIN Refrigerant Pipe Length  MAX Refrigerant Pipe Height Difference		10-fi	
					33-fi
	INVE	RANOA manufacture deplace and	ALEX CE	RTIFIED na shridirectory.org	(I)

## **DIMENSIONAL SPECIFICATIONS GWC12KF-D3DNB1C** INDOOR UNIT DIMENSIONS Units: inch (mm) 30.3 (770) 7.9 (201) 11.1 (282)麗 5 (127) 21.6 (549) 3.7 (94) Ф 2.2 (56) Liquid Line Valve 1/4-in OD Flared Gas Line Valve 3/8-in OD Flared **Drain Connector** 5/8-in OD **OUTDOOR UNIT DIMENSIONS** Units: inch (mm) 25.9 (655)





Gas Line Valve	3/8-in OD Flared	
20 (508) From Any Structure	Units: inch (mm)	
	20 (508)  From Any Structure	



1. Recommended Interconnecting Cable Type Stranded Bare Copper Conductors THHN 600V Wire

From Ceiling

From Floor

2. Power wiring cable size must comply with applicable national and local codes.

60 (1520)

3. Test conditions are based on AHRI 210/240.



1/4-in OD Flared

www.greecomfort.com

From Wall